

by expella exclusive to Newtech

Milu Odourless Toilets



Eliminate toileto at the sou

Designed and developed in Australia, Milu Odourless is an exclusive range of toilets featuring innovative ventilation technology that prevents odours from leaving the toilet bowl.

The result is a more pleasant odour-free bathroom sanctuary that increases comfort and wellbeing in the home

Milu Odourless toilets are available in a range of contemporary designs for back-to-wall and in-wall configurations. The toilets are easy to install and have all of the quality features homeowners have come to expect from a modern toilet including soft close seats and rimless design for effective flushing and cleaning.



How the Odour Control System works	5
Milu Odourless toilet features	6 - 7
The Range	
Milu Mod Odourless toilets	8 - 9
Milu Crest Odourless toilets	10 - 11
Flush Plates	12 - 13
Smart Activation Motion Sensor	14
Odourless In-Wall Cisterns	15

Toilets made odourless with an award winning integrated ventilation system

"A clever blend of design and technology innovation brought together to resolve an age old problem... A potential game-changer for this market. True design innovation that solves a problem and has the potential to make a positive impact on the quality of our lives."

GOOD DESIGN AWARDS JURY COMMENT





How The Odour Control System Works

- 1 Expella's patented1 Odour Control Device (OCD) is hidden inside the cistern, it is activated by either a:
 - Light switch²
 - Manual switch²
 - Automatic sensor switch.²
- 2 The OCD contains an in-built extraction fan that draws odours from the bowl through the overflow pipe.
- Odours pass through the OCD, opening a non return valve that prevents odours returning.

 4 Odours are discharged to the sewer.

 Expella's back-to-wall odourless toilet system

 Expella's in-wall odourless toilet system

Back-to-wall Odourless Toilet

In-wall Odourless Toilet

^{1.} Patent: AU2007204583, AU2018000006

^{2.} Switching not included

Designed for better bathroom comfort and a healthier bathroom sanctuary



INTEGRATED ODOUR CONTROL TECHNOLOGY — UP TO 99.7% EFFECTIVE AT REMOVING ODOURS

Removing toilet smells at the source is proven to be more efficient than conventional bathroom ventilation.

Milu Odourless toilets have undergone extensive research and testing by a range of independent experts and assessors, including The University of New South Wales' Hydraulics Lab and Odour Emissions Lab, who assessed the device as being up to 99.7% effective at removing odours.



ANTIBACTERIAL NANO-GLAZE FINISH

An antibacterial nano-glaze finish is applied directly to the surface of all Milu Odourless toilet ceramics during firing. This has the following benefits:

- The surface layer repels dry particles, water, oil and dirt
- The ceramic is made scratch resistant whilst improving hardness
- The toilet surface is more resistant to bacteria.



HYGIENIC RIMLESS DESIGN WITH A POWERFUL AND EFFICIENT DUAL FLUSH SYSTEM

All Milu Odourless toilets have a hygienic rimless toilet pan with a direct flush technique that results in a more powerful flush and superior washing of the pan.

As the name suggests, a rimless design is quite simply a toilet without a rim, meaning there are no crevices for germs, bacteria, limescale and mould to accumulate. This results in a more hygienic toilet that is quicker and easier to clean.

Milu's direct flush technique evenly distributes water around the entire pan so that it is washed to a high standard with every flush. The powerful yet efficient dual flush system and carries a WELS 4 Star Rating, using only 4.5 or 3.0 litres per flush.

With Milu's rimless design the water enters the pan from the very top, evenly but with power so that the entire surface of the pan is washed during flushing.



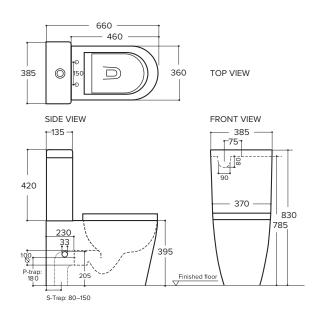


Milu Mod Odourless Toilets



MILU MOD BACK-TO-WALL ODOURLESS TOILET SUITE

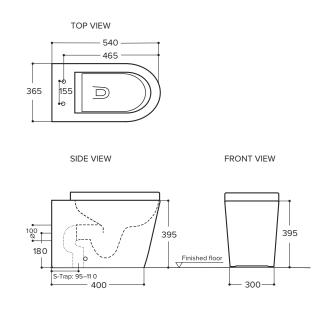
Mod back-to-wall Odourless Toilet Suite	\$1349 RRP
Bottom Inlet, Round Slimline Seat	Code: 8042
Mod back-to-wall Odourless Toilet Suit	\$1349 RRP
Back Inlet, Round Slimline Seat	Code: 8040





MILU MOD IN-WALL FLOOR MOUNTED ODOURLESS TOILET

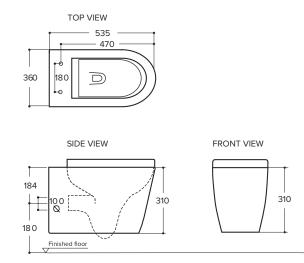
Mod Floor Mounted Pan with	\$1291 RRP
In-Wall Cistern, Round Slimline Seat	Code: 8046
Mod Floor Mounted Pan only	\$579 RRP
Round Slimline Seat	Code: 8052P
In-Wall Cistern for Floor	\$870 RRP
Mounted Pan only	Code: 8053C





MILU MOD IN-WALL WALL HUNG ODOURLESS TOILET

Mod Wall Hung Pan with	\$1583 RRP
In-Wall Framed Cistern, Round Slimline Seat	Code: 8044
Mod Wall Hung Pan only	\$629 RRP
Round Slimline Seat	Code: 8048P
In-Wall Framed Cistern	\$1165 RRP
for Wall Hung Pan only	Code: 8049C



SPECIFICATIONS

Recommended use

Domestic, hotel, commercial

Water rating

WELS 4 Star at 4.5L flush and 3L flush. LIC. 1848.

Compliance

Complies with NZ Standards – AS1172.1, AS1172.2, ATS5200.425.425:2009

Fixing Back-to-wall:	Toilet pan screwed and siliconed to floor
In-wall floor mounted:	Toilet pan screwed and siliconed to floor
In-wall wall hung:	Toilet pan screwed through wall to frame. Fixings included.

Rim configuration

Rimless

Trap configuration

Back-to-wall: Universal

In-wall floor mounted: S Trap supplied

P Trap compatible

In-wall wall hung: S Trap supplied

P Trap compatible

Material

Vitreous china

Seat

Thin soft close, quick release

Water inlet

Back-to-wall: Back inlet (left)

or bottom inlet

In-wall floor mounted: Top left

In-wall wall hung: Top left

Power supply

12 volt, - 1.5m (transformer provided). See page 15 for more information

Fan

Expella Odour Control Device

Flush plate options

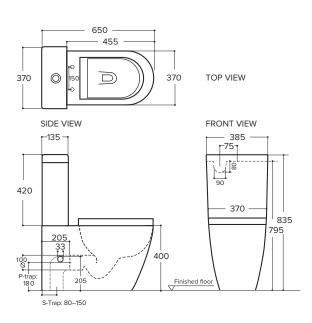
Available for In-wall models only. See page 11-13 for more information

Milu Crest Odourless Toilets



MILU CREST BACK-TO-WALL MOUNTED ODOURLESS TOILET SUITE

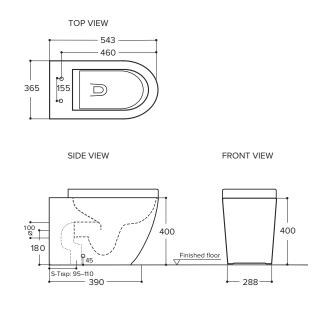
Crest back-to-wall Odourless Toilet Suite	\$1349 RRP
Bottom Inlet, Round Slimline Seat	Code: 8052
Crest back-to-wall Odourless Toilet Suite	\$1349 RRP
Back Inlet, Round Slimline Seat	Code: 8050





MILU CREST IN-WALL FLOOR MOUNTED ODOURLESS TOILET

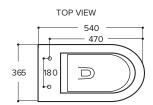
Crest Floor Mounted Pan with	\$1291 RRP
In-Wall Cistern, Round Slimline Seat	Code: 8056
Crest Floor Mounted only	\$579 RRP
Pan, Round Slimline Seat	Code: 8054P
In-Wall Cistern for Floor only	\$870 RRP
Mounted Pan	Code: 8053C

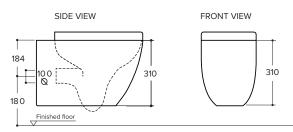




MILU CREST IN-WALL WALL HUNG ODOURLESS TOILET

Crest Wall Hung Pan with	\$1583 RRP
In-Wall Framed Cistern, Round Slimline Seat	Code: 8054
Crest Wall Hung Pan only	\$629 RRP
Round Slimline Seat	Code: 8050P
In-Wall Framed Cistern only	\$1165 RRP
for Wall Hung Pan	Code: 8049C





SPECIFICATIONS

Recommended use

Domestic, hotel, commercial

Water rating

WELS 4 Star at 4.5L flush and 3L flush. LIC. 1848

Compliance

Complies with Australian Standards – AS1172.1, AS1172.2, ATS5200.425.425:2009

Fixing Back-to-wall:	Toilet pan screwed and siliconed to floor
In-wall floor mounted:	Toilet pan screwed and siliconed to floor
In-wall wall hung:	Toilet pan screwed through wall to frame. Fixings included.

Rim configuration

Rimless

Trap configuration

Back-to-wall: Universal

In-wall floor mounted: S Trap supplied

P Trap compatible

In-wall wall hung: S Trap supplied

P Trap compatible

Material

Vitreous china

Seat

Thin soft close, quick release

Water inlet

Back-to-wall: Back inlet (left)

or bottom inlet

In-wall floor mounted: Top left

In-wall wall hung: Top left

Power supply

12 volt, - 1.5m (transformer provided). See page 15 for more information

Fan

Expella Odour Control Device

Flush plate options

Available for In-wall models only. See page 11- 13 for more information

Flush plates

Minimal profiles with premium finishes



MILU ODOURLESS SLIM FLUSH PLATES

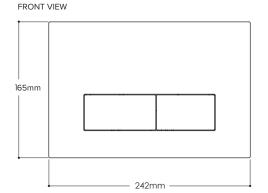
The Slim Collection of flush plates for Milu Odourless toilets have been designed and engineered to integrate seamlessly into any bathroom. Crafted and assembled in Australia by Expella, these slim plates are just 2mm thick and have a unique fixing mechanism allowing the face plate to be removed easily without the need for any tools. Manufactured from high quality materials, the flush plates come in a range of sophisticated and premium finishes.

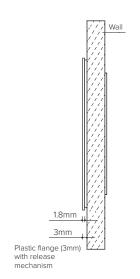
Features

- Premium low profile aesthetic
- Constructed from brushed stainless steel (Marine grade 316)
- · Concealed fixing
- Matte painted finish using oven baked enamel for easy cleaning and durability
- Selected PVD finishes to match popular brass, copper and gold tapware

Installation

- The Slim flush plate is positioned with a powdercoated steel frame that resides in the wall cavity. The frame can be easily positioned to suit varying cavity depths so that the flush plate always sits flush against the wall.
- The flush plate is supplied with a plastic flange with release mechanism which creates a 3mm gap between the wall and plate when installed.







Milu Slim Flush Plate Chrome Code: 8064 \$525



Milu Slim Flush Plate Brushed Nickel Code: 8064NK \$525



Milu Slim Flush Plate Matte Black Metal Code: 8064MB \$525



Milu Slim Flush Plate Brushed Brass PVD Code: 8064BB \$525



Milu Slim Flush Plate Gunmetal PVD Code: 8064GM \$525

PIR Smart Motion sensor

Smart PIR Motion Sensor that automatically activate Milu's odour control system so odours are eliminated no matter what.



EXPELLA PIR MOTION SENSOR (12V)

PIR motion sensor (12V)

\$126 RRP

Code: 8060

Recommend to purchase for your Odourless Toilet to run at full capacity

Features

- Automatically activates Milu's odour control system when motion is detected.
- Once motion is detected within range, the Odour Control System is activated and remains on while motion is present. When motion is no longer present the fan runs for 4 minutes before turning off.
- Sensor field of view has been designed to function within a small space to isolate the operating zone and minimise false triggers.

Installation Installed by an qualified electrician

- Designed for installation on the ceiling above the toilet (70mm circular ceiling cut-out)
- 2mm DC plug and socket for easy connection



Odourless In-wall Cisterns

Designed with the award winning inbuilt ventilation system for the Milu Mod or Crest Toilet Pans.



CONCEALED ODOURLESS CISTERN

FOR FLOOR MOUNT PAN

In-wall cistern for floor mount pan **\$870 RRP**

Code: 8053C

Features

- The concealed cistern comes with Expella's patented inbuilt ventilation system
- Adjustable fixing brackets to simplify installation
- Universal elbow (trap)
- Universal cistern design compatible

Installation

- To be installed be a registered Plumber
- The cistern fits between standard studs at 600mm centres and is 555mm wide





CONCEALED ODOURLESS CISTERN

FOR WALL HUNG PAN

Support frame for in-wall wall hung pan and cistern

\$1165 RRP Code: 8049C

Features

- Designed and manufactured by Expella for the Australian market
- The Support Frame is designed to support and secure the pan to the wall, elevating the pan off the floor and giving the bathroom a sense of space and opulence
- Compact, rigid and easy to handle

Installation

- The Support Frame makes installing the Concealed Odourless Cistern easy
- The frame fits between at 600mm centers and is 555mm wide

Milu odourless

by expella exclusive to Newtech

Head Office & Distribution Centre

281 Heads Road, Wanganui 06 349 0194 or 0800 728 662 sales@newtech.co.nz

Auckland Concept Showroom

525 Great South Road, Penrose, Auckland 09 930 6200 aucklandshowroom@newtech.co.nz

Showrooms Nationwide

The complete range of Newtech products are available for purchase from all leading bathroom showrooms nationwide.

> Visit newtech.co.nz/store-locations for more details

> > www.newtech.co.nz









