### 2020 / Kitchen Collection







GUARANTEE on all cabinets, hinges

& drawer boxes

### **WELCOME TO**



### Chippendale kitchens

Prestigious British design and quality

Here's everything you need to make your laughter-every knock, burn and spillage kitchen dreams a reality. A space that is that happens in your kitchen is anticipated

taining an effortless joy. A space where your loved ones want to be. If you're look ing for something exceptional, designed are built using the finest materials from and made just for you, then welcome. around the world, manufactured right You're right where you should be.

We design kitchens for life. Not just that they last, although our superb British build of quiet reflection to evenings of roaring best kitchens we possibly can.

truly yours, that makes living and enterby its design. Easy to live in, easy to love.

Our range of premium quality kitchens here in our purpose-built factory in the heart of Yorkshire.

Our factory is home to a state-of-the-art quality assures that they do, but spaces production facility where we use the finest where real life happens. From mornings materials and components to make the

0.4

### Contents

<b>Tips</b>	&	A	dv	rice

### Chippendale Kitchens A Pinch of Magic Kitchen Colour Embracing Colour Texture & Pattern

### Kitchen Ranges

Shaker Traditional Modern

### Options & Accessories

04	Planning	98
06	Door Collection	100
80	Colour Palette	102
10	Cabinets	104
12	Drawers	106
	Handle Styles	108
	Handleless Kitchens	110
14	Sinks & Taps	112
42	Worktops	114
58	Lighting	118
	Sockets & Switches	121
	Design Features	122
	Organisation	126
	Clever Storage	128
	FAQs	132
	Index	134
	Kitchen Specifications	135



Design your kitchen in the comfort of your own home.

Why not uses our kitchen visualiser tool at chipvisualiser.co.uk








### THE HEART OF THE HOME

# A pinch of magic

Your new kitchen is going to be the heart of your home, so it really should be something special. That's why all of our kitchens are made with love, skill and attention. But for that extra special something, that's up to you. A splash of colour here, an accessory there. All it takes is a few personal touches to bring that all-important pinch of magic.





## **TIPS AND ADVICE**

))

## Kitchen colour

When planning a new kitchen, your colour palette should be one of your first considerations. Effective use of colour can be the difference between a kitchen you like and a kitchen you love. We give you the choice of door colour, worktops, walls, cabinets and flooring.

If your dream kitchen is a minimalist space then white is bring real elegance.

foundation against which you can accent a bolder feature wall or worktop. When it comes to paint finishes, matt is better used for large areas but considered use of gloss can hard to beat, otherwise a subdued pastel will make a great

### 10

Here's some things to think about when picking your palette...

Experimenting with colour is one of the most fun parts of the process. It's where you can really express yourself, play around with different ideas and discover what works for you.

### **TIPS AND ADVICE**



### AND ADVIOL









Lighting can drastically change the mood of a room. Well-lit colours appear brighter and more intense, where shade can be used to control contrast.



Accessories are the simplest means of bringing colour to your space, and you can always swap them out when you fancy a change.

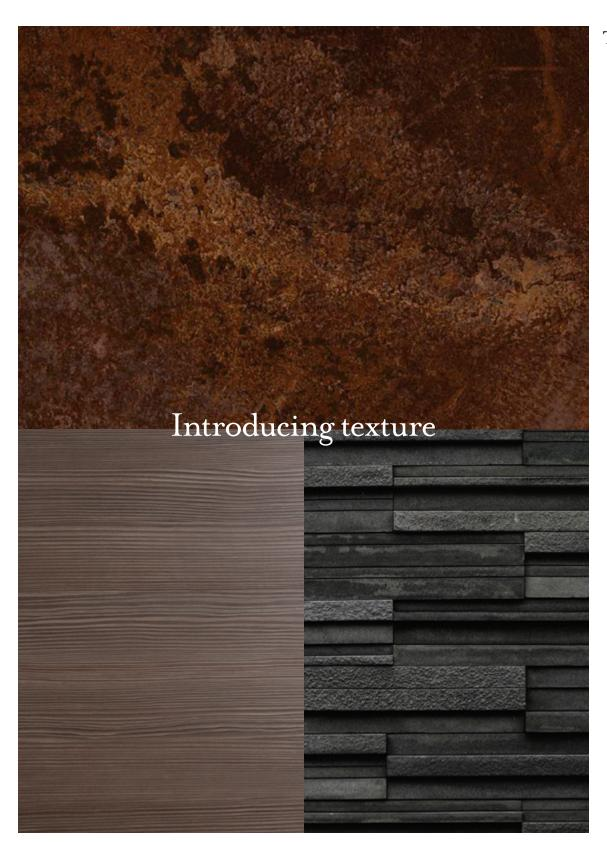


Texture adds depth to colour. Changing the way light hits a surface adds a whole new range of colours to your palette.



Less is more. Having just one or two accent pieces can really bring the element of surprise to your kitchen.

### **TIPS AND ADVICE**



Tips:

Textures deepen and define a space. Natural woodgrains and fabrics will bring homeliness, metals and marble a contemporary feel. Make a feature of a tiled splashback or contrast a glossy finish with soft furnishings.



Tips:

As pattern seeking creatures we take joy in finding and contrasting them. But only so far. As with patterns in music, there needs to be harmony for the effect to be pleasing. Use pattern sparingly in your kitchen with a few subtle contrasts, and they will sing.

### Shaker

Simplicity. That's what defines our Shaker range. We've drawn inspiration from the Shakers of New England, who made a virtue of minimalist living.

They believed that unnecessary decoration was dishonest. Instead, they focused on the quality and utility of an object – seeing making things this way as a form of prayer.

That's why our Shaker range puts functionality at its core, with clean simple lines that allow for infinite customisation and guarantee timeless style.

### The Range

Moda Painted Graphite & Turquoise	16
Moda Ivory & Cashmere	18
Moda White	19
Moda Light Grey	19
Shaker Wood Painted Limestone & Anthracite	20
Concept Painted Ivory & Cashmere	22
Verve Painted Light Blue	24
Verve Ivory	26
Classic Painted Ivory & Cashmere	28
Solo Shaker Gloss White	30
Ivory Prelude	32
Gloss Stone Shaker	34
Hilton Painted Ivory	36
Lissa Oak Wood Shaker	38
Sand Oak Wood Shaker	39
Verve Lissa Oak	40
Verve Sand Oak & Verve Painted Oxford Blue	40











### Moda Painted

### Graphite & Turquoise

 $\begin{tabular}{ll} \begin{tabular}{ll} \beg$ 





Available in a choice of 21 colours. Find our colour palette on page  $102\,$ 



 $Shaker\ door\ with\ a\ wrapped,\ smooth\ painted-effect\ finish.$ 







### Choosing your handles

As well as changing how you interact with your kitchen, your choice of handles will make a big impression on the overall visual effect of your space. See page 108



### Shaker Wood Painted

### $Limestone \,\&\, Anthracite$

Shaker door with a painted solid timber frame and veneered centre panel.





Available in a choice of 21 colours. Find our colour palette on page  $102\,$ 



### Concept Painted

### Ivory & Cashmere

Shaker door with a recessed handle in a painted finish.





Available in a choice of 21 colours. Find our colour palette on page  $102\,$ 



### Verve Painted

### Light Blue

Shaker door with a painted foil wrapped frame and centre panel in a woodgrain finish.



Available in a choice of 21 colours. Find our colour palette on page  $102\,$ 







### Classic Painted

### Ivory & Cashmere

Shaker door with a smooth painted frame and centre panel.













3 2



### Ivory Prelude

Shaker door with a matt ivory finish.





### Gloss Stone Shaker

Shaker door with a gloss stone finish.





### Hilton Painted

### Ivory

Shaker door featuring chamfered edges, in a painted solid ash frame.





Available in a choice of 21 colours. Find our colour palette on page  $102\,$ 

## Lissa Oak Wood Shaker

Shaker door with a solid oak frame and veneered centre panel in a Lissa Oak finish.



## Sand Oak Wood Shaker

Shaker door with a timber frame and veneered centre  $panel\ in\ a\ Sand\ Oak\ finish.$ 





# Vogue Smooth

#### Cashmere & Driftwood

Slab door in a smooth and woodgrain effect finish.





# Vogue Smooth

#### Graphite

Slab door in a smooth finish.



# Vogue Smooth

Light Grey & Lissa Oak
Slab door in a smooth finish.





Available in a choice of 21 colours. Find our colour palette on page  $102\,$ 



## Affinity Painted

#### Blush & White

Slab door with a recessed handle in a smooth painted finish.



# Modern

Our modern range focuses on the essentials, with fresh sculptural styling and ergonomic design.

These kitchens lend themselves to ordered, minimal living, with a wealth of hidden storage features to keep surfaces clear.

With simple forms and a huge range of custom options, you'll find tailoring your modern kitchen to your own tastes a breeze.

# The Range

Affinity Painted Blush & White	60	Technica Gloss Light Grey	80
Vogue Smooth Light Grey & Lissa Oak	62	Technica Gloss Stone	8
Vogue Smooth Graphite	63	Technica Gloss Grey	8
Vogue Smooth Cashmere & Driftwood	64	Lastra Painted Ivory & Light Blue	82
Solo Gloss White	66	Shimmer Gloss White	84
Solo Gloss Cashmere	68	Shimmer Gloss Ivory	86
Solo Gloss Anthracite & White	70	Shimmer Gloss Cashmere	8
Solo Gloss Limestone	71	Vogue Driftwood	88
Solo Gloss Light Grey	72	Vogue Sand Oak	88
Solo Gloss Grey	73	Vogue New England Oak	90
Solo Gloss Ivory	73	Vogue White Oak	9
Solo Painted White & Green	<b>74</b>	Vogue Brown Grey Avola & Opaco Painted Ivory	92
Technica Gloss Cashmere	76	Vogue White Avola	92
Technica Gloss White	78	Vogue Lissa Oak	94
Technica Gloss Ivory	79	Pure Satin	95





# Regent Ivory

Square framed door with a raised centre panel in a smooth ivory finish.





## Heritage Painted

#### Cashmere

Solid timber painted square framed door with a raised centre panel.









## Georgian Painted

#### Ivory & Hickory

In-frame effect door in a smooth painted finish.



Available in a choice of 21 colours. Find our colour palette on page  $102\,$ 





## Stately Shaker Painted

#### Ivory & Oxford Blue

Shaker style door featuring an inner beading with a painted solid timber frame and veneered centre panel.





Available in a choice of 21 colours. Find our colour palette on page  $102\,$ 



## Abbey

Square framed door with a beaded centre panel in a smooth limestone finish.












## **Grooved Ivory**

Square framed door with a grooved ivory centre panel.





# Traditional

Inspired by the asceticism of a Georgian servant's kitchen, our traditional range comes from humble origins through generations of design innovation right up to the modern day.

The result is a range of spaces with all the warmth and character of a classic country kitchen, and the hidden gadgetry of a Bond villain's lair.

Using the latest production techniques enables us to guarantee a level of quality that even the bourgeois of the Georgian era couldn't have imagined, whilst retaining a timeless style that is endlessly customisable.

 $20 \underset{\text{on all cabinets, hinges \& drawer boxes}}{\text{YEAR GUARANTEE}}$ 

41





### Verve Lissa Oak

 $Shaker\ door\ with\ a\ Lissa\ Oak\ woodgrain\ effect\ finish.$ 

## Verve Sand Oak & Verve Painted

#### Oxford Blue

Shaker door with a Sand Oak woodgrain effect finish.



Available in a choice of 21 colours. Find our colour palette on page  $102\,$ 







Gloss lacquered door in a white finish with an integrated pull handle.

# Solo Gloss White

#### Cashmere

Gloss lacquered door in a cashmere finish with an integrated pull handle.









#### Anthracite & White

 $Gloss\ lacquered\ door\ in\ an\ anthracite\ and\ white\ finish$  with an integrated pull handle.



#### Limestone

Gloss lacquered door in a limestone finish with an integrated pull handle..

72











 $Painted\ door\ with\ an\ integrated\ pull\ handle.$ 





## Technica Gloss

#### Cashmere

Slab door in a gloss cashmere finish.



#### White

Slab door in a gloss white finish.



7 8

## Technica Gloss

**Ivory** Slab door in a gloss ivory finish.













#### Lastra Painted

Ivory & Light Blue Slab door in a painted matt finish.





Available in a choice of 21 colours. Find our colour palette on page  $102\,$ 



White

Slab door in a gloss white finish.





#### Shimmer Gloss

**Ivory**Slab door in a gloss ivory finish.



#### **Shimmer Gloss**

#### Cashmere

Slab door in a gloss cashmere finish.

## Vogue Driftwood

Slab door in a woodgrain Driftwood finish.





# Vogue Sand Oak

Slab door in a woodgrain Sand Oak finish.





# New England Oak

Slab door in a woodgrain New England Oak finish.



0

## Vogue White Oak


Slab door in a woodgrain White Oak finish.



#### 40 & 22mm



## 12mm Compact Worktops




# Laminate Upstands & Splashbacks

A practical feature provides an opportunity to express your style.

An alternative to tiling can be extending the attractive worktop surface onto the back wall to protect from splashback and staining.

Available in all colours.




Q,



For more inspiration visit chippendalekitchens.co.uk

#### 40 & 22mm



# Quadra Worktops

So, you've chosen your Chippendale Kitchen, now you need to select the right worktop to complete your design. To help you, we've chosen a comprehensive range of colours to complement the Chippendale range from the Duropal Quadra Worktop collection.

Duropal are a leading supplier of quality laminate worktops throughout Europe, and the Quadra range of worktops is an ideal alternative to solid surface, granite or timber worktops. The Quadra profile is designed to provide the appearance of solid surface worktops and the unique 'seal groove' ensures a lifetime of protection against moisture and steam.

These high quality, fashionable and durable worktops are resistant to: sunlight, scratching, abrasion, stains (such as coffee, tea, red wine, ink), fruit juice spills, steam and cigarette burns, and have achieved the FIRA Gold Award for product excellence.

To view displays of Duropal worktops, please visit your local Chippendale retailer.



#### **Curved Worktops**

A range of Duropal worktops have been designed specifically to suit our curved base end and curved corner units perfectly. These worktops have a totally flat-faced profile and are a practical and cost-effective solution to solid surfaces and granite worktops. Curved worktops are available in both  $40\,\mathrm{mm}$  and  $22\,\mathrm{mm}$  thicknesses in all colours.

#### Gable Ends

Available in all colours, in 40mm and 22mm thicknesses (where available), gable ends are an ideal way to create a peninsular island unit effect, or can be used as a stylish way to end a run of base units.





#### Backboards & Upstands

Available in all colours, splashbacks and upstands are an ideal alternative to tiling, protecting walls from splashes behind hobs and sinks.



# Sinks & Taps

It's where potatoes are peeled for a hearty Sunday roast. It's where little hands are rinsed after dipping into the cake mix. And it's where your best plates – the ones too delicate for the dishwasher – are washed up ready to entertain guests another time.

That's why we take our sinks seriously. Chippendale's sleek stainless steel products are made from the highest grade steel available, which is resistant to staining, rusting and corrosion.

Our HYDRA ceramic sinks come in different colours, from black to white, for a striking impression or a classic style. But looks aren't everything: the 80% quartz granite also has anti-bacterial properties, as well as being resistant to heat, burns and stains.





TITAN 1.5 Inset Bowl



BELFAST 1.0 Bowl Sink (White)



PORTLAND 1.0 Bowl



PORTLAND 1.5 Bowl

# CHIPPENDALE KITCHENS

# Scan via instagram and see our kitchens come alive.

Open Instagram and tap to search, you'll see this 🔲 top right.

Scan the nametag above and you'll be taken straight to our instagram feed for further inspiration.



#### Try our online visualiser

chipvisualiser.co.uk

Visit our website for more information, inspiration and videos with advice on how to create your perfect kitchen.

# Handleless Kitchens

The culmination of years of reductive design has led to our ultra-modern handleless range.

Discover Touch, the latest storage innovations cleverly hidden

within elegant, flowing forms.

## **Touch**

If even the subtlest of concealed handles isn't minimal enough for you, there's always touch-open drawers. As well as upholding your seamless design, they have the added benefit of being a joy to use.

One or two units, like appliances and pull-out larders, do still require handles. But don't worry – we have a discreet solution for all of them, so your minimal design will always have full effect.



#### Traditional handles



 $Please\ note,\ not\ all\ handles\ are\ suitable\ for\ each\ kitchen.\ Your\ Chippendale\ retailer\ will\ happily\ advise\ you\ on\ suitability\ and\ cost.\ All\ handles\ are\ fitted\ vertically\ unless\ specifically\ stated.$ 

# Handle Styles

As well as changing how you interact with your kitchen, your choice of handles will make a big impression on the overall visual effect of your space. Take your time and choose carefully.

#### Modern handles



#### **G\*GRASS**°

#### GRASS® Scala Stone & Nova Pro Aluminium Drawer Features

- $\cdot$  **Ultra-smooth** Fully synchronised drawer runners open smoothly and with low force
- **Soft-close** Smooth and silent action prevents slamming of drawers
- $\hbox{\bf \cdot Strong-Full} \ {\rm extension} \ {\rm runners} \ {\rm mean \ load-bearing} \ {\rm capacity} \\ {\rm is} \ 40 {\rm kg} \ ({\rm more \ than \ conventional \ drawer \ systems})$
- $\hbox{\bf \cdot Spacious-More storage space provided by twin-wall,} \\ metal-sided drawer box with straight internal sides$
- · Solid base A 16mm base delivers extra rigidity and reliability
- ${\bf \cdot Easy-clean}-Tool-free\ removal\ of\ the\ drawer\ and\ drawer\ front$  make thorough cleaning hassle-free











GRASS® NOVA PRO Drawer with Rails

## **Drawers**

#### GRASS® Scala Stone & Nova Pro

Chippendale kitchens proudly use drawer boxes by  $GRASS^*$ , a world-class supplier of quality drawer systems. With perfect alignment and soft-close technology, they're as enjoyable to use as they are practical.

The choice is yours between three different drawer options. Scala Stone, Nova Pro and Luxury Oak.





#### Luxury Oak Drawer Boxes

Superior solid oak drawer boxes will add luxury to any kitchen. These are available in both drawer boxes and pan drawers, held together with the traditional dovetail joint, and fitted with GRASS\* soft-close runners. Oak is particularly well paired with painted ranges.

#### 11 Cabinet Finishes - a flash of personality

Inside your cabinets is the perfect place to add a flash of personality to your new kitchen.

We have a selection of 11 cabinet finishes to choose from. Don't be afraid to consider different looks and shades. Together with the 21 door colours, you can mix to your heart's content, creating your perfect combination for no extra cost.



#### **Cabinets**

All our cabinet components are made to the highest standards of British manufacturing. Not only are they easy to store and assemble, but they're flexible enough to work around any issues that could conceivably arise during installation. Uneven floors, slanted walls and awkward staircases are no problem. With Chippendale you'll always get the perfect fit.

All this simply means that your only worry when choosing your cabinets is what they bring to the style of your kitchen. Do you want the warmth of a natural wood effect or a gloss finish?

 $\label{thm:extra} Extra \ features \ like \ adjustable \ shelving, \ soft-closing \ hinges \ and \ anti-tip \ fittings \ make \ your \ cabinets \ unique.$ 





# Choose from a number of customisable options:

- · Adjustable shelf positions
- · Front-frame fixings vertically and horizontally adjustable
- · Adjustable legs for fitting base units on uneven floors
- · Glass shelves as standard for glazed units
- 50mm service void for ease of maintenance

#### 13 Painted door styles - new designs and classic finishes

Personalise your kitchen cabinets by opting for the perfect door style, with different approaches to shaping, decoration, cut and texture producing distinctive character.

Now there are even more styles to choose from, as we've introduced three brand-new looks to the selection, making a total of 13. From the ultimate minimalism of the Verve to the traditional elegance of the Georgian, our range allows you to browse a creative collection of different looks before deciding on your perfect style.



OYSTER	SANDSTONE	CASHMERE	HICKORY
LIGHT BLUE	GREEN	SAGE GREY	STEEL BLUE
SKY	TURQUOISE	BLUSH	HEATHER

#### **Colour Combinations**

With such a range of colours to choose from, it can be hard to settle on a scheme – so for inspiration below we've provided a few examples of core colours and complementary accents. Whether you opt to accent your base or wall units is up to you, but even subtle accenting can bring real drama to your space.



#### **COLOUR PALETTE**

## 21 Paint colours -

#### bolder, brighter, better choice

Let your personality shine and make your new kitchen truly your own, with a newly expanded range of exciting door colours to choose from.

We've released seven new on-trend colours to brighten things up: Blush, Turquoise, Slate, Sky, Indigo Blue, Graphite and Heather. That means you can now choose from a spectrum of 21 inspiring hues. From elegant Ivory to deep Oxford Blue to bold Anthracite, there's a colour to suit every taste.




The colours shown in this brochure are as accurate as the printing process allows and therefore we strongly recommend that you contact your Chippendale retailer to view a display or door sample before placing your order.



#### Palette Key

The above symbol indicates that the item you're looking at is available in our range of 21 stunning painted colours.









Concept Painted

Grooved Ivory



Regent Ivory



Abbey



Georgian Painted



Abbey Painted



Stately Painted Shaker



Heritage Painted

## **Door Collection**

The door style can define the whole look and feel of your new kitchen. That's why we've created a door range to suit every kind of home and every kind of taste.







Vogue Brown Grey Avola

Vogue Driftwood



Vogue Lissa Oak



Vogue Sand Oak




Vogue White Avola



Vogue New England Oak



Vogue White Oak



Vogue Smooth Cashmere



Vogue Smooth Light Grey



Vogue Smooth Graphite



Shimmer Gloss White



Shimmer Gloss Ivory



Cashmere Glos



Technica Gloss Cashmere



Technica Gloss White



Technica Gloss Ivory



Technica Gloss Stone



Technica Gloss Light Grey



Technica Gloss Grey



Pure White



Lastra Painted



Solo Painted



Affinity Painted



Solo Gloss Cashmere



Solo Gloss Anthracite



Solo Gloss Limestone



Solo Gloss Ivory



Solo Gloss Light Grey



Solo Gloss Grey



Solo Gloss White



#### Step I: Layout

Take a look at your existing kitchen. How could the space be better used? Do any walls need to be knocked through? Take measurements wall-to-wall and come up with as accurate a floor plan as possible. Think about the appliances and features you'd like to include and how to arrange them, then bring your plans to one of our expert retailers.

#### Step II: Expertise

A specialist will go through your plans with you and make sure you haven't overlooked anything. The last thing you want is doors knocking into each other, or areas of restricted movement. Less is more – prioritise space over features.

#### Step III: Doors & Worktops

Here's where the fun starts. Take a look at our extensive range of door styles, worktops and paint options. Experiment with texture and pattern, perhaps even contrast door colours between base and wall cabinets. Just remember to enjoy the process – play around and find what works for you.

#### Step IV: Storage Solutions

We do storage differently. From our world of customisable organisation options to cutting-edge innovations from Kesseböhmer, including the award winning LeMans corner system – we make sure that even the most limited storage space is used optimally. Meaning your sides are always clear, and everything is where you want it to be.

#### Step V: Finishing Touches

Time to choose your door handles (unless you've gone handleless), sink and taps, lighting, drawers and design features. You can even start getting inspired about accessories – see our Instagram – but once you're happy with all of your choices, let our retailer know and we can start the ball rolling.

#### 9 8

#### **PLANNING**



# The right way to buy a kitchen

As exciting as designing your kitchen can be, it's still an investment that needs care and consideration. Proper planning can result in a more functional, enjoyable space that stands the test of time.

Our trusted retailers are on hand to guide you through the process, but here's five things to think about before you begin.





### **FINISHING TOUCHES**

# Make it to your taste...

Your new kitchen is the room you'll spend most of your time in, so it needs to be as much a joyful extension of yourself as it is a working space. We'll provide the units, fixtures and fittings to your specification. But only you can bring a splash of personality.

Be playful and experiment. Every detail you choose will bring a new flavour to your kitchen. But don't go stir-crazy, a dash of originality goes a long way.

## Options & Accessories

Planning	98	Lighting	118
Door Collection	100	Sockets & Switches	12
Colour Palette	102	Design Features	122
Cabinets	104	Organisation	126
Drawers	106	Clever Storage	128
Handle Styles	108	FAQs	132
Handleless Kitchens	110	Index	134
Sinks & Taps	112	Kitchen Specifications	135
Worktops	114		



# Pure Satin

Slab door in a matt white finish.



Slab door in a woodgrain Lissa Oak finish.



9 4



# Vogue Brown Grey Avola & Opaco Painted

#### Ivory

Slab door in a woodgrain Brown Grey Avola finish.

## Vogue White Avola

Slab door in a woodgrain White Avola finish.






# Lighting

Lighting makes all the difference. From strip lights to drawer lights, and from cabinet lights to sensor lights, we know exactly how to bring your brand new kitchen to life.

### Under Cabinet Strip Lighting



Strip Light in sizes 222, 343, 525 and 904mm Code: LTLED 222, 343, 526 or 904

### In Cabinet Lighting



SENSOR Lighting in sets of 2 or 3 Code: LTSEN2 or 3

### Flexible Strip Lighting



3m Bendable Strip with solid light Code: LTBND3



2m Flexible Strip with high output Code: LTFLEXHP




SIGMA Flexible Bendable Strip Light 5m length Code: LTFX5

### **Under Cabinet Lighting**



NOVA Rechargeable Unit Light Code: LTCHRG



60 POINT Triangular Light Code: LTTRI60



ALPHA Square Light in Black in sets of 2 or 3 Code: LTASQ 2BL OR 3BL




ALPHA Rectangular Light in Black in sets of 2 or 3 Code: LTARC 2BL OR 3BL



CAPELLA Triangular Light Code: LTCAPELTRI



CAPELLA Round Light Code: LTCAPELLA



POLARIS Triangular Light Code: LTTRIPOL2



POLARIS Round Light Code: LTRNDPOL2



SIRIUS Tablet Light in sets of 2 or 3 Code: LTTAB 2 or 3



SIRIUS Magnetic Round Light in set of 2 Code: LTSDL2



SOLARIS Square Light in sets of 2 or 3 Code: LTDSQ 2 or 3



SOLARIS Square Light in sets of 2 or 3 Code: LTSOLSQ 2 or 3







VEGA Triangular Light in sets of 2 or 3  $Code: LTVTRI\,2 \ or \ 3$ 



VEGA Round Downlight in set of 2Code: LTVDL2

 $SOLARIS\ Rectangular\ Light\\ in\ sets\ of\ 2\ or\ 3$  $Code: LTDRC\ 2\ OR\ 3$ 



VEGA Square Downlight Code: LTVSQ10



SOLARIS Rectangular Light

in sets of 2 or 3

Code: LTSOLRC 2 OR 3

HALO Triangular Light in set of 2 Code: LTHALTRI2



HALO Round Light Code: LTHAL2

## **Drawer Lighting**



 $\begin{array}{c} Drawer\,Light\,to\,fit\,in\,500,\!600,\!800,\!900mm\,drawers\\ Code:\,LTDRW50/60/80/90/100 \end{array}$ 

## **Plinth Lighting**



 $\begin{array}{c} VEGA\ Square\ Plinth\ Light\ set\ of\ 4\\ Code:\ LTVPL4 \end{array}$ 



 $VEGA\,Round\,Plinth\,Light\,set\,of\,4\\ Code:\,LTVRND4$ 

### **Shelf Lighting**



SIRIUS Floating Shelf Light in sizes 600 or 900mm Code: LTSHELF 60 or 90



TORINO Black Lit Shelf in sizes 600 or 900mm Code: LTBXS 60BL or 90BL

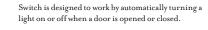


Glass Shelf Strips LED Light in pack of 2 strips 500mm unit Code: LTSHLED2



# **Sockets & Switches**

The touch dimmer offers a simple plug and play connection system, so a maximum of 6 lights can be controlled from a single switch.



Allows lights to be controlled by a swipe of the hand.



Touch Dimmer Switch Code: LTDIM




Infra Red Door Sensor Code: LTDRSWITCH



Infra Red Swipe Sensor Switch Code: LTIRSWITCH



The Wireless Kinetic Switch System doesn't use batteries or wires and allows you to control the lights by hand using the wireless switch, from a smart device or through voice-controlled systems.



Wireless Kinetic Switch in 1, 2 or 3 gang Code: LTKINS 1, 2 OR 3



Motorised Pop up Socket with 2 USB pins and wireless charger. Available in Black or Silver. Code: LTQISK BL or SL



Pop up Socket with 2 USB pins. Available in Black or Silver Code: LTSKT BL or SL

# **Design Features**

Nothing could be more enjoyable than selecting the individual features that help set your new kitchen apart from the rest. Chippendale serves up a whole menu of different design options to choose from. Combine stylish touches and practical innovations to achieve the customised result you deserve.



### Walk-in corner larder storage

Corner cupboards are tricky things. While there's plenty of storage space, the depth means that all too often items get hidden, lost and forgotten. With that in mind, we designed our walk-In Corner Larder unit, with fully accessible storage and even a full-height wine rack.



### L-shape corner units

Specially designed to get the most out of these hard-to-reach spaces, our L-shape corner units are available in different sizes and are ideal for everyday accessible storage.

### Using units differently

It's time to take a fresh look at kitchen units. There's no need for them to be standard or boring. With Chippendale you can create your very own unique design. For example, you could take a humble bridging unit and combine it with open plan shelving, creating a whole new design feature that's practical as well as attractive.





#### Glazed unit

It's time to turn your wall units into eye-catching features. With one of our aluminium frames and glazing designs, you can turn a cupboard door into a cupboard window. Not only does this add a touch of chic, it also saves you opening every cupboard to check what's inside.

### Chunky pilaster

Add elements of traditional flair such as pilasters, small pillars that work perfectly with a Chippendale kitchen. The design means you can take complete control of building the right look and feel for your space.



# Larder units with oak drawers

Few things beat the dignified beauty of real oak wood. That's why, for our larder and pantry unit options, exquisitely crafted oak drawers are available in a variety of heights and styles. Experience the satisfaction of good taste each time you reach for a jar or a ramekin.

#### Lift up wall units

Sometimes you need access to a storage space for longer, for example while cooking. But leaving cupboard doors open is unsightly and unsafe. Enter the lift-up wall unit. This flap door opens upwards and remains open until you're ready to close it. Built-in soft-close technology means you'll never have to hear it slam.



### Working mantel

Give your kitchen the solid respectability of a Victorian kitchen with an attractive mantel. Select from an array of veneered and painted finishes, then enjoy the extra storage as well as the vintage vibes.

#### Curved corner unit

This sophisticated approach removes the angles from corners and adds a sweeping line instead, with a curved door that will suit both contemporary and traditional interiors. Pairing perfectly with curved laminate worktops, curved corner units are available with these kitchens:

Solo\* (all colours), Classic (all colours), Hilton (all colours), Heritage (all colours), Stately Painted Shaker, Shaker Wood (all colours).

\*Please note that the curved unit used for Solo ranges is supplied with two doors.



#### Wicker baskets

For a real touch of rustic ambience, we recommend wicker basket storage. As base units they are ideal for larder-style storage, and the soft materials will add a note of warmth and tradition to your new kitchen.

# Organisation

A fully functional, highly organised kitchen is also a beautiful one. Especially when it comes with a host of ingenious features and accessories designed to make life easier while looking great as well.



#### **Drawers**

Our cutlery drawers and utensil dividers are expertly designed to provide maximum practicality, with a wide range of stylish options to choose from. Whether you opt for plastic or luxurious oak finish, your retailer will help you decide the perfect combination of trays and dividers, to suit the width of your drawers.











#### Waste

- Pull-out bin units
- 2 Pull-out combi waste bin
- 3 Swing-out cylinder waste bin
- 4 Swing-out removable recycling bins
- 5 Rectangular waste bin



#### Utensils

## Linero MosaiQ Midway System

Supplied conveniently as one handy pack, this midway rail system delivers beautiful form and practical function. With two 600mm rails, shelf, pot (with quiver), two utensil hooks and a kitchen roll holder, your most useful items will always be close at hand.







#### Extras

- $\mbox{\bf 6} \hspace{0.5cm} \mbox{Removable oak storage boxes and removable} \\ \mbox{oak pegs to keep crockery secure}.$
- 7 Drip tray
- 8 Pull-out towel rail and tray space

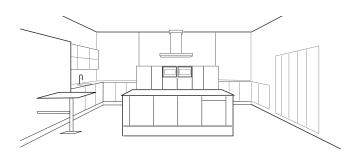






# Clever Storage

Making your new kitchen as functional as it is attractive.





During the kitchen planning process it's useful to imagine not just how you'd like the space to look, but just as importantly, how you typically use your space every day; Where are the pots and pans kept? How easy is it to see the contents at the back of my shelves? Can I actually reach every area of my cabinets, or am I planning wasted space?

All of our kitchens come with the optional addition of Clever Storage products from Kesseböhmer; the best of German engineering that means your new kitchen design won't just look great, but will make time spent unpacking shopping, preparing meals, and tidying up both quick and easy.





- 1 DISPENSA Remarkably tidy storage space. The trays can be individually hung at heights to suit the contents, making DISPENSA a flexible solution providing a lot of storage with a very small footprint.
- 2 DISPENSA SWING This supply cabinet that's really got that swing. When it is fully pulled out, it can be rotated 90° on its own axis so that either side can be turned to the front as required.
- 3 DISPENSA JUNIOR Wave goodbye to waste. Slim base cabinets are notorious places for food which stays hidden until it's no longer edible. The DISPENSA Junior allows for instant visibility and access to all areas of the unit in one motion.
- 4 CONVOY PREMIO creates an emotional connection when you open or close it: The contents glide out of the cupboard, moving directly towards you so that you can reach them from three sides. With Convoy Premio stocking up on food becomes a real adventure.

Products are available in both matt silver and anthracite.





- 5 iMOVE The intelligent pull-down system for wall units. Having wall units in your new design doesn't have to mean balancing on a chair or keeping a step stool handy; the iMove allows for easy accessibility to difficult to reach spaces, meaning wall cabinets can be fully utilised by everyone in the household.
- around the corner. If you're planning an "L" or "U" shaped kitchen then you will need to tackle the tricky corner space which will otherwise be wasted. With height adjustable trays that each pull completely out of the cabinet individually and boast a market leading weight and size capacity, the Kesseböhmer LeMans is the world's best-selling corner solution.








#### reddot design award

Experience the design every time you reach for a pot or pan with the LeMans Corner Storage system, awarded the Red Dot Design for outstanding design achievements.







- 7 NO. 15 Extra storage space and functionality. With the right fitting, narrow gaps can provide a surprising amount of storage space and functionality.
- 8 TANDEM ACCESS ALLAREAS No other solution gives you the same level of visibility and accessibility of your groceries. The Tandem Larder allows for storage of a whole week's worth of groceries in just one unit; so don't waste time searching through individual drawers, and don't waste money losing food at the back of your shelves until it's past its best!
- 9 TANDEM SOLO The characteristic opening experience.
  One gentle pull opens the door and draws the fitting forward so that all the contents are in full view and easy reach.

 $Products\ are\ available\ in\ both\ matt\ silver\ and\ anthracite.$ 



You're bound to have some questions. To help you out, we thought that we'd answer some of the more frequently asked ones. If your specific question isn't covered below, please just contact your approved Chippendale retailer who will be sure to assist.

# Where can I see displays of Chippendale kitchens?

Just visit your local Chippendale retailer to see a selection of our displays and a full set of doors. To fully appreciate the quality our kitchens it's always better to see them in person.

Find your nearest Chippendale retailer at chippendalekitchens.co.uk/find-a-retailer

#### Can I buy direct from Chippendale?

Chippendale kitchens are manufactured by Omega PLC and are only available via specialist retailers. This is to ensure specific knowledge is used to produce your ideal kitchen.

# What happens if I pay a deposit to a retailer for an Chippendale kitchen and they cease trading before my kitchen is delivered?

This is unlikely, but we do run a Deposit Guarantee Scheme. This ensures that you'll still get your Chippendale kitchen furniture at the current manufacturer's recommended retail price list, less the deposit paid on furniture. This is under the provision that the amount paid to the dealer doesn't exceed 50% of the manufacturer's recommended retail price.

#### Do you charge for delivery?

All of our kitchens are delivered FREE\* direct to your home and our two-man teams ensure your new kitchen is delivered with care and professionalism.

#### Do your kitchens carry a guarantee?

All Chippendale kitchens come with a 20 year guarantee on all cabinets, hinges and drawer boxes and a 15 year guarantee on doors and selected accessories. All products manufactured or supplied by Omega PLC will be free from defects in material and workmanship for the full duration of the guarantee, or else be replaced or repaired (at our discretion) free of charge. Subject to terms and conditions.

Please see omegaplc.co.uk for full details

# How long will it take me to receive my Chippendale kitchen?


Chippendale kitchens will be delivered within 3 weeks from the order being placed by the retailer. Painted kitchens are available within 4 weeks from order placement.

# Are you KBSA accredited and what does that mean for me?

Yes, Chippendale kitchens are KBSA accredited and dedicated to upholding the Association's high standards of design, supply, installation and customer service. All members follow an approved Code of Conduct and are subject to strict monitoring to make sure you get the best professional service available. For further information please visit kbsa.org.uk.







# Index

ABBEY	48
ABBEY PAINTED INDIGO BLUE & SKY	46
AFFINITY PAINTED BLUSH & WHITE	60
CLASSIC PAINTED IVORY & CASHMERE CONCEPT PAINTED IVORY & CASHMERE	28 22
GLOSS STONE SHAKER	34
GROOVED IVORY	44
GEORGIAN PAINTED IVORY & HICKORY	52
HERITAGE PAINTED CASHMERE	54
HILTON PAINTED IVORY	36
IVORY PRELUDE	32
LASTRA PAINTED IVORY & LIGHT BLUE	82
MODA	
Moda Painted Graphite & Turquoise	16
Moda Ivory & Cashmere	18
Moda White Moda Light Grey	19 19
,	13
PURE SATIN REGENT IVORY	95 56
SHAKER	
Shaker Wood Painted Limestone & Anthracite	20
Lissa Oak Wood Shaker	38
Sand Oak Wood Shaker	39
SHIMMER GLOSS	
Shimmer Gloss White	84
Shimmer Gloss Ivory	86
Shimmer Gloss Cashmere	87
SOLO GLOSS	
Solo Gloss White	66
Solo Gloss Cashmere	68
Solo Gloss Anthracite & White	70
Solo Gloss Limestone	71
Solo Gloss Light Grey	72
Solo Gloss Grey	73
Solo Gloss Ivory Solo Painted White & Green	73 74
	7.1
SOLO SHAKER GLOSS WHITE STATELY SHAKER PAINTED IVORY & OXFORD BLUE	30 50
TECHNICA GLOSS	
Technica Gloss Cashmere	76
Technica Gloss White	78
Technica Gloss Ivory	79 80
Technica Gloss Light Grey Technica Gloss Stone	81
Technica Gloss Grey	81
*	
VERVE Verve Painted Light Blue	24
Verve Ivory	26
Verve Lissa Oak	40
Verve Sand Oak & Verve Painted Oxford Blue	40
VOGUE SMOOTH	
Vogue Smooth Light Grey & Lissa Oak	62
Vogue Smooth Craphite	63
Vogue Smooth Cashmere & Driftwood	64
VOGUE	88
Vogue Driftwood Vogue Sand Oak	88
Vogue New England Oak	90
Vogue White Oak	91
Vogue Brown Grey Avola & Opaco Painted Ivory	92
Vogue White Avola	92
Vogue Lissa Oak	94
OPTIONS & ACCESSORIES	
Planning	98
Door Collection	100
Colour Palette	102
Cabinets Drawers	104 106
Drawers Handle Styles	108
Handleless Kitchens	110
Sinks & Taps	112
Worktops	114
Lighting	118
Sockets & Switches	121
Design Features	122
Organisation Clever Storage	126 128
FAQs	132
Index	134
Kitchen Specifications	135

# Kitchen Specifications

PRICE GROUP OA			
Range Name	Door Material	Lead Time	Curved Units
Vogue Brown Grey Avola	Laminated MFC	6-11 days	No
Vogue Driftwood	Laminated MFC	6-11 days	No
Vogue Lissa Oak	Laminated MFC	6-11 days	No
Vogue Sand Oak	Laminated MFC	6-11 days	No
Vogue Smooth (All colours)	Laminated MFC	6-11 days	No
Vogue White Avola	Laminated MFC	6-11 days	No
PRICE GROUP OB			
Shimmer (All doors)	Laminated MFC	6-11 days	No
Technica Gloss (All doors)	PVC Wrapped MDF	6-11 days	Yes
Vogue New England Oak	Laminated MFC	6-11 days	No
Vogue White Oak	Laminated MFC	6-11 days	No
PRICE GROUP 1			
Grooved Ivory	PVC Wrapped MDF	6-11 days	No
Ivory Prelude	PVC Wrapped MDF	6-11 days	Yes
Moda (All doors)	PVC Wrapped MDF	6-11 days	No
Pure White	PVC Wrapped MDF	6-11 days	Yes
Regent Ivory	PVC Wrapped MDF	6-11 days	No
Verve Ivory	Foil Wrapped MDF	6-11 days	Yes
Verve Lissa Oak	Foil Wrapped MDF	6-11 days	Yes
Verve Sand Oak	Foil Wrapped MDF	6-11 days	Yes
PRICE GROUP 2			
Abbey	PVC Wrapped MDF	6-11 days	No
Lastra Painted	Painted MDF	4 weeks	Yes
Moda Painted	Painted PVC Wrapped MDF	4 weeks	No
Verve Painted	Painted Foil Wrapped MDF	4 weeks	Yes
PRICE GROUP 3			
Abbey Painted	Painted PVC Wrapped MDF	4 weeks	No
Affinity Painted	Painted MDF	4 weeks	No
Classic Painted	Painted MDF	4 weeks	Yes
Concept Painted	Painted MDF	4 weeks	No
Georgian Painted	Painted MDF	4 weeks	Yes
Shaker Gloss Stone	PVC Wrapped MDF	6-11 days	Yes
Solo Gloss (All doors)	Lacquered MDF	6-11 days	Yes
Solo Painted	Painted MDF	4 weeks	Yes
PRICE GROUP 4			
Lissa Oak Wood Shaker	Solid Oak Frame with Veneered Centre Panel	6-11 days	Yes
Sand Oak Wood Shaker	Solid Oak Frame with Veneered Centre Panel	6-11 days	Yes
Solo Shaker Gloss White	Lacquered MDF	6-11 days	Yes
PRICE GROUP 5			
Heritage Painted	Painted Solid Ash Frame with Veneered Centre Panel	4 weeks	Yes
Hilton Painted	Painted Solid Ash Frame with Veneered Centre Panel	4 weeks	Yes
Shaker Wood Painted	Painted Solid Ash Frame with Veneered Centre Panel	4 weeks	Yes
Stately Shaker Painted	Painted Solid Ash Frame with Beaded Veneered Centre Panel	4 weeks	Yes
	Control and Staded venetral dentite I alien	- 110000	100

